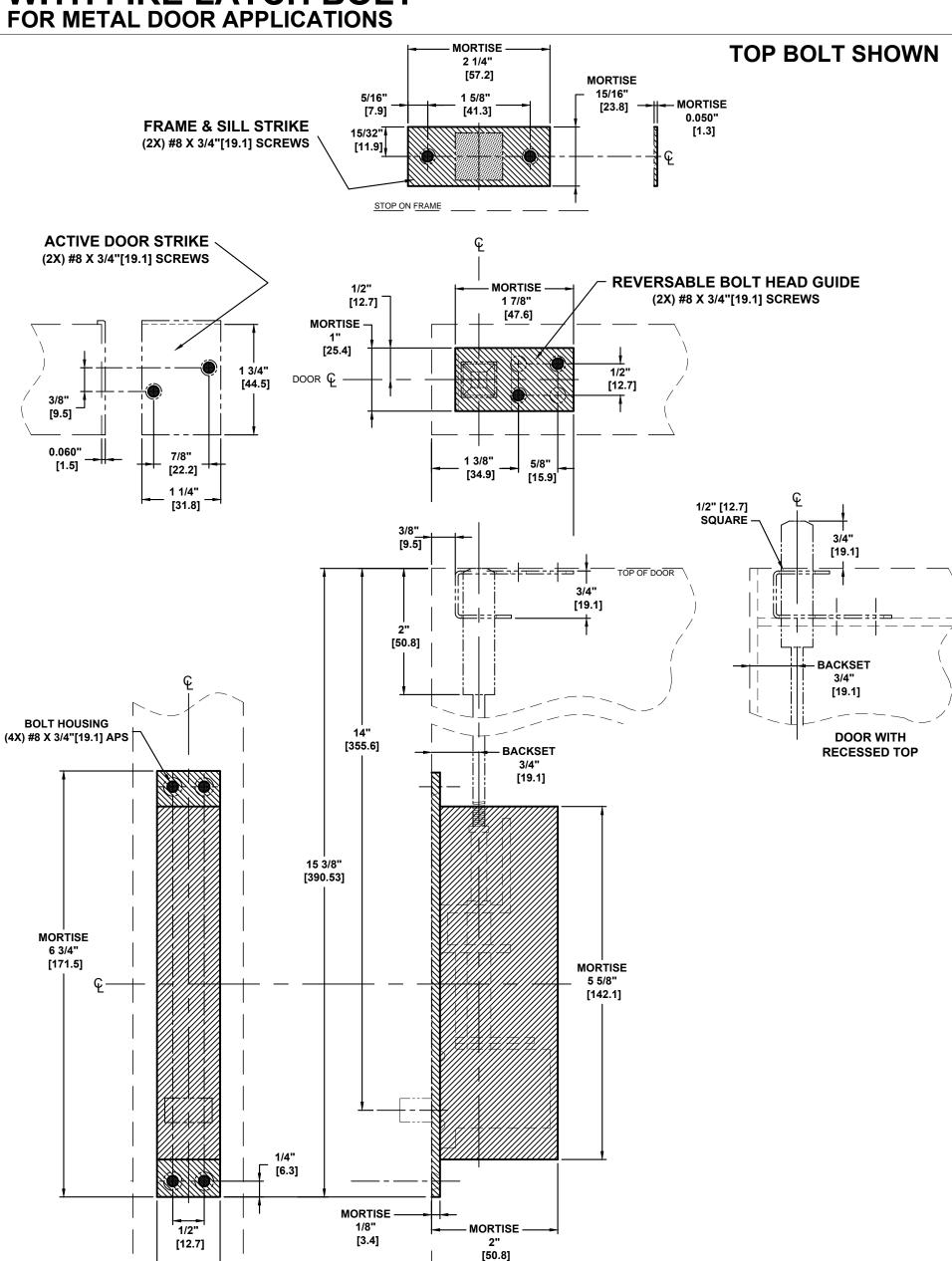
## 93103 AUTOMATIC FLUSH BOLT WITH FIRE LATCH BOLT



NOTES:

**INCHES** 1. DIMENSIONS IN [MM] ·

2. ALWAYS CHECK PDQ WEBSITE FOR THE MOST RECENT TEMPLATE REVISION AT WWW.PDQLOCKS.COM

MORTISE

[25.4]

**PAGE 1 OF 2** 



**TEMPLATE: 939303** 

REV. 0

08-26-14

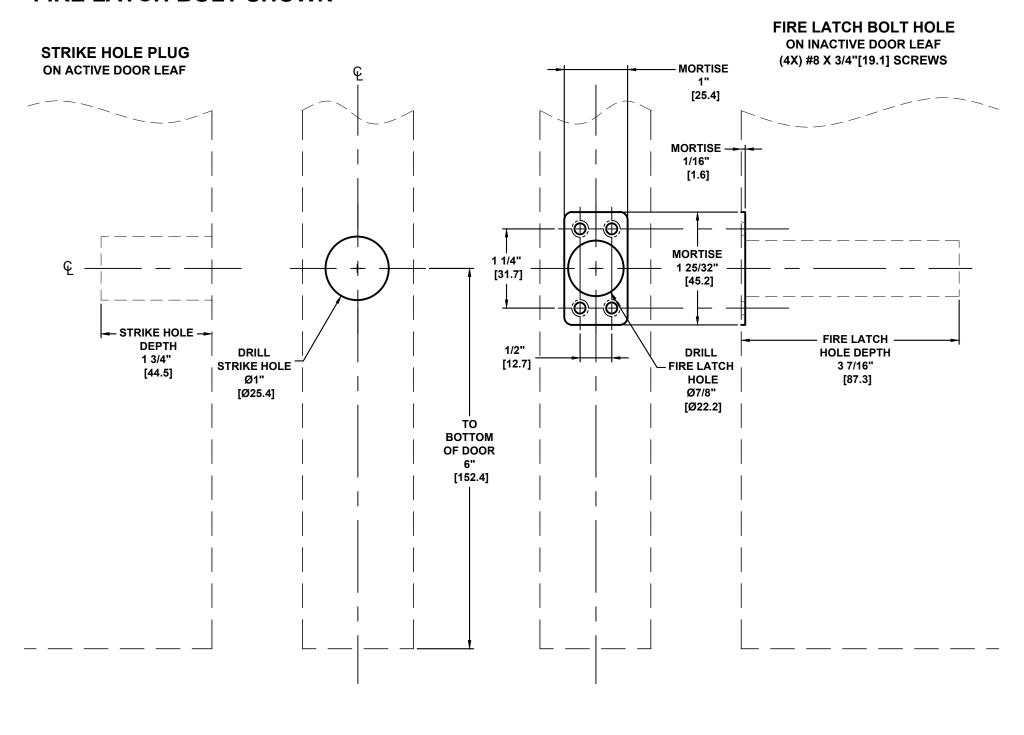
PDQ Manufacturing 2754 Creek Hill Rd. Leola, PA 17540 800-441-9692 Fax: 717-656-6892 www.pdqlocks.com

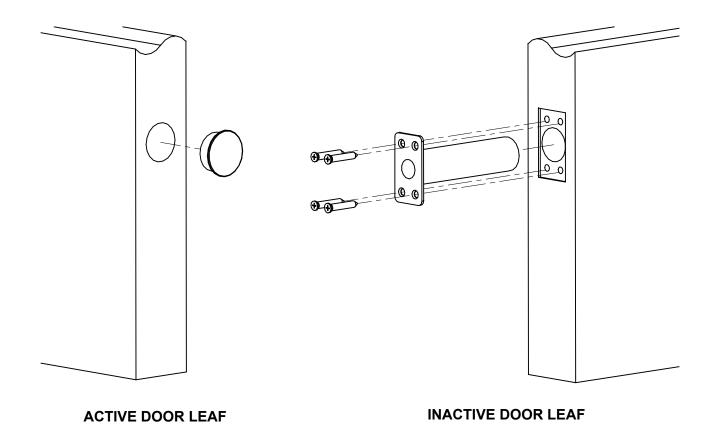
# 93103 AUTOMATIC FLUSH BOLT WITH FIRE LATCH BOLT

FOR METAL DOOR APPLICATIONS

### TEMPLATE: 939303 REV. 0 08-26-14

#### FIRE LATCH BOLT SHOWN





FIRE LATCH BOLT MOUNTING INSTRUCTIONS:

- A. INSERT FIRE LATCH BOLT INTO THE HOLE IN THE INACTIVE DOOR LEAF, THEN SECURE IT BY PROVIDED SCREWS. .
- B. INSERT PLUG INTO THE 1" DIAMETER STRIKE HOLE.

#### PAGE 2 OF 2



PDQ Manufacturing 2754 Creek Hill Rd. Leola, PA 17540 800-441-9692 Fax: 717-656-6892 www.pdqlocks.com