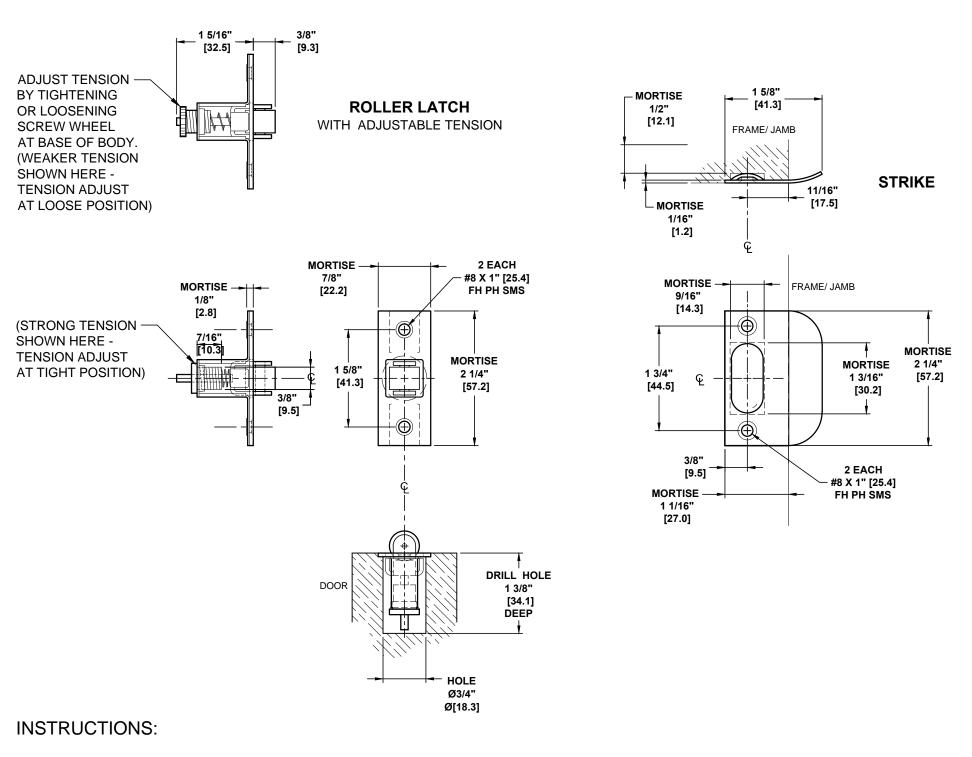
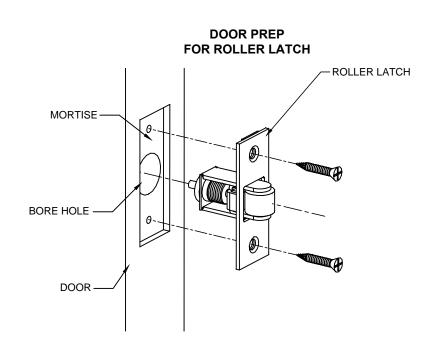
575 ADJUSTABLE ROLLER LATCH FOR METAL AND WOOD DOORS

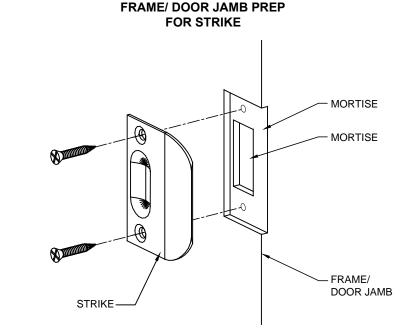
TEMPLATE: 939219 REV. 0 03-17-15

NOT TO SCALE



- 1. INSTALL ROLLER LATCH ON DOOR EDGE. USE ROLLER TO MARK DOOR JAMB TO ALIGN STRIKE WITH LATCH.
- 2. INSTALL STRIKE.
- 3. REMOVE ROLLER LATCH TO ADJUST TENSION.





NOTES:

1. DIMENSIONS IN [MM] .

2. ALWAYS CHECK PDQ WEBSITE FOR THE MOST RECENT TEMPLATE REVISION AT WWW.PDQLOCKS.COM PDQ Manufacturing 2754 Creek Hill Rd. Leola, PA 17540 800-441-9692 Fax: 717-656-6892 www.pdqlocks.com